

ISRAEL AEROSPACE INDUSTRIES LTD. SYSTEMS MISSILES & SPACE GROUP, MLM DIVISION B-00111-100000 Issue: E



Security Target

(ST)

For

IAI/MLM Autonomous Air Combat Maneuvering Instrumentation

(AACMI)

Trusted Data Guard (TDG) v1.0

Issue: E



ISRAEL AEROSPACE INDUSTRIES LTD. SYSTEMS MISSILES & SPACE GROUP, MLM DIVISION

References

[CCp1]	Common Criteria for IT Security Evaluation, Part 1, v3.1r4, September 2012
[CCp2]	Common Criteria for IT Security Evaluation, Part 2, v3.1r4, September 2012
[CCp3]	Common Criteria for IT Security Evaluation, Part 3, v3.1r4, September 2012
[CEMe]	Common Methodology for IT Security Evaluation, v3.1r4, September 2012
[AACMISFR]	USAF policy letter "AACMI Security Requirements" dated 13 December 2000
[AACMIMEM]	Memorandum for AAC/WMRR: "AACMI Policy Clarifications", date unknown
[NATO]	NATO Industrial Advisory Group, "AACMI Interoperability Study." NIAG/SG-71

Abbreviations

AACMI	Autonomous Air Combat Maneuvering Instrumentation
BIT	Built-In Test
CAT	Certified Allocation table
FTG	Firmware Trusted Guard
HTG	Hardware Trusted Guard
IAI	Israel Aerospace Industries
IMM	Integrated Main Module
MLM	A subsidiary company of IAI
RWD	Residual (non volatile) memory Write Disable
RSM	Removable Storage Media
SDW	Security Double Wall
SiPP	Simulation Platform PCMCIA
SF	Security Function
SFV	security filtering and verification
SUC	Software Upgrade Connector
SUJ	Software Update Jumper
TDG	Trusted Data Guard
UDP	User Datagram Protocol

This document contains proprietary information of Israel Aircraft Industries Ltd. which may be publicly disclosed.

B-00111-100000 Issue: E



ISRAEL AEROSPACE INDUSTRIES LTD. SYSTEMS MISSILES & SPACE GROUP, MLM DIVISION

B-00111-100000

Issue: E

Content

1	ST Introduction	5
1.1	ST and TOE References	5
1.2	TOE Overview	5
1.3	TOE Description	7
1.3.1	Physical scope	7
1.3.2	Logical scope	7
1.3.3	Organisational scope	
2	Conformance Claims	9
3	Security Problem Definition	. 10
3.1	Environments	
3.2	The Flight Environment	
3.2.1	Assumptions on the Flight Environment	
3.2.2	OSPs in the Flight Environment	
3.2.3	Threats in the Flight Environment	
3.3	The O-Level Environment	
3.3.1	Assumptions on the O-Level Environment	
3.3.2	OSPs in the O-Level Environment	
3.3.3	Threats in the O-Level Environment	
3.4	The I-Level Environment	
3.4.1	Assumptions on the I-Level Environment.	
3.4.2	OSPs in the I-Level Environment	
3.4.3	Threats in the I-Level Environment	
3.5	The D-Level Environment	
3.5.1	Assumptions on the D-Level Environment	
3.5.2	OSPs in the D-Level Environment	
3.5.2	Threats in the D-Level Environment	
5.5.5		. 15
4	Security Objectives	16
4.1	Security objectives for the TOE	16
4.1.1	Functional Security Objectives	16
4.2	Security objectives for the Operational Environment	16
4.2.1	Security Objectives for the Flight Environment	16
4.2.2	Security Objectives for the O-Level Environment	17
4.2.3	Security Objectives for the I-Level Environment	17
5	Security Requirements	19
5.1	Extended components definition	
5.2	Definitions	
5.3	Security Functional Requirements	
5.3.1	Security Filter	
5.3.2	Residual information	
5.3.3	TOE integrity	
5.4	Security Assurance Requirements	
5.5	Security Assurance Requirements Rationale	
		1
	This document contains proprietary information of Israel Aircraft Industries Ltd. which may be publicly disclosed. ST] B-00111-100000_E_1.doc 17/07/2014 Page 3 out of 30]



ISRAEL AEROSPACE INDUSTRIES LTD. SYSTEMS MISSILES & SPACE GROUP, MLM DIVISION

Issue: E

6	TOE Summary Specification	22
6.1	TOE Security Functions	22
6.1.1	Security Filtering and Verification	22
6.1.1.1	Message Filtering	22
6.1.1.2	Filter Verification	22
6.1.1.3	SFR Mapping	23
6.1.2	Built-In Test (BIT)	23
6.1.2.1	Self-Test	23
6.1.2.2	SFR Mapping	23
6.1.3	Fail-Safe	23
6.1.3.1	Fail-Safe	23
6.1.3.2	Recovery to a Secure State	23
6.1.3.3	SFR Mapping	24
6.1.3.4	State Model	24
6.1.4	Residual Information Protection	25
6.1.4.1	Non-volatile Memory Protection	25
6.1.4.2	SFR Mapping	26
6.1.5	Tamper-Evidence	26
6.1.5.1	Tamper-Evident Label	26
6.1.5.2	SFR Mapping	26
6.2	TOE protects itself against interference and logical tampering	26
6.3	TOE protects itself against bypass	26
7	Rationales	
7.1	Security Objectives Rationale	
7.2	Security Functional Requirements Rationale	
7.3	Dependencies	30



B-00111-100000 Issue: E

1 ST Introduction

1.1 ST and TOE References

This is version E of the Security Target for the IAI/MLM Autonomous Air Combat Maneuvering Instrumentation (AACMI) Trusted Data Guard (TDG) v1.0.

The remainder of this ST will refer to the TOE as TDG.

1.2 **TOE Overview**

The IAI/MLM AACMI system (Autonomous Air Combat Maneuvering Instrumentation) is used for training fighter pilots. The IAI/MLM AACMI system consists of a pod (referred throughout this document as 'EHUD' (see Figure 1) that is attached to a fighter aircraft to continuously record and broadcast relevant training information such as position, speed, angle-of-attack, amount of weapons left, the firing of simulated weapons, etc. The combination of the training information is then used to build and maintain a coherent and realistic view of the current situation during the training flight.



Figure 1 The EHUD pod

The training information is recorded on a removable RSM or SIPP flash memory card and broadcast, via an unclassified AACMI RF Data Link network (referred to throughout this document as 'EHUD DL'), to other IAI/MLM AACMI-systems participants.

All the EHUD activities are managed and controlled by an on-board Data Processor (referred throughout this document as 'IMM MK5')

The information to be broadcasted via the AACMI RF Data Link can contain unauthorized information¹, which would allow attackers to derive detailed weapons performance information. Also, residual information left in the IMM MK5 memories after completing the exercise and shutdown pod power might facilitate attackers to get said restricted information as well.

The TDG consists of two components in EHUD pod: the SDW (Security Double Wall) and IMM MK5 (Integrated Main Module).

¹ Unauthorized information refers to sensitive information that is not allowed to be transmitted according to the SDW CAT table This document contains proprietary information of Israel Aircraft Industries Ltd. which may be publicly disclosed.

B-00111-100000

Issue: E



ISRAEL AEROSPACE INDUSTRIES LTD.

SYSTEMS MISSILES & SPACE GROUP, MLM DIVISION

The general Pod Architecture including the connection to a fighter aircraft is shown in Figure 2. It shows the components:

- 1. The *SDW* which receives 'data objects' from the IMM MK5 and 'data objects' from the Receiver. The *SDW* contains two filters.
- 2. The *F1 filter* (Firmware Trusted Guard) removes unauthorized information according to the rules defined in the CAT table (see below).
- 3. The *F2 filter* (Hardware Trusted Guard) in the SDW verifies whether the data received from F1 indeed does not contain unauthorized information (according to the rules defined in the CAT table, see below), and if so forwards it as authorized data to the transmitter.
- 4. The IMM MK5, the main Data Processor in EHUD pod: It contains Software and a RWD.
- 5. The *Software* on the IMM MK5 generates data objects, stores them on RSM or SIPP flash memory cards and sends them to the F1 Filter in the SDW.
- 6. The *RWD*, a Residual (non-volatile) memory Write Disable mechanism in IMM MK5 prevents write access (unless a SUC is inserted) to the non-volatile storage of the IMM MK5.
- 7. The *Transmitter*, for transmitting 'data objects' to other pods or ground stations.
- 8. The Receiver, for receiving 'data objects' from other Pods or ground stations.
- 9. The Protocol (not shown) used by the system is a so called UDP "Placement Oriented" one, where the location of the data has a central role in its interpretation. Moreover, the interpretation is tightly associated to the protocol type, so that any information not packed in the UDP format will be rejected by the system. Thus, the TDG addresses only data in the UDP protocol format and ignores any information not given in the UDP protocol.

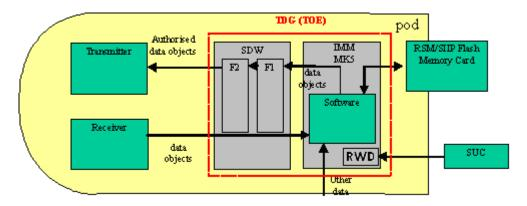


Figure 2 General Pod Architecture

The TOE consists of the SDW and the IMM MK5 but does not include Software in IMM MK5 and the CAT tables in the SDW.

The exact rules to determine which information is unauthorized are defined in a classified customized CAT table. The CAT is a Certified Allocation Table embedded in the firmware of the SDW, and holds patterns which identify certified data objects allowed to pass through to the transmitter. The CAT is prepared together with the final user and provides a fast and modular way to configure the SDW security filter and match it to the specific security requirements of the end user. Non-volatile memory components in the IMM MK5 are protected against accidental writing by the Software. RWD is an electrical circuit that is intended to enable writing to some of the non-volatile memory of the IMM MK5 with the intention of software updates.

This document contains proprietary information of Israel Aircraft Industries Ltd. which may be publicly disclosed.

[ST] B-00111-100000_E_1.doc



ISRAEL AEROSPACE INDUSTRIES LTD. SYSTEMS MISSILES & SPACE GROUP, MLM DIVISION

B-00111-100000 Issue: E

1.3 TOE Description

1.3.1 Physical scope

The TOE consists of the following:

Category	Description	Part number	Version	Media
Hardware Security Double Wall (SDW)		B-18600-***-300000	N/A	Physical item
Hardware IMM MK5		B-18500-+++-300000	N/A	Physical item
Software FTG software		B-00707-500000	А	Software code
Firmware	FTG firmware	B-610-00197	#	Firmware code
Firmware	HTG firmware	B-610-00198	#	Firmware code
Documentation	User Guide - UG	B-00119-100000	Issue B	Paper document
Documentation	Tamper Label Track Log	B-720-00125	Issue E	Paper document
Documentation	HW Design document For SDW FPGAs	B-18617-300000	Issue C	Paper document

Notes:

- "***" means any 3 digits. This value reflects the embedded CAT table and non-security-relevant hardware changes.
- "+++" means any 3 digits. This value reflects non-security-relevant hardware changes.
- "#" means any digit. This value reflects the embedded CAT table.
- The policy for the use of wildcards for the embedded CAT table and non-security-relevant hardware changes, and the process to implement this wildcard policy during development, is included within the scope of the evaluation.

The following are not included within the boundaries of the TOE:

- Any software in the IMM MK5.
- The CAT table embedded in the SDW (FTG and HTG firmware).
- RSM or SIPP data storage card that is inserted into a slot in the IMM MK5.
 - The card contains classified information and must be removed from the EHUD pod upon leaving the Flight Environment;
- The cable harness used to connect the various components in the EHUD pod.
 - $\circ~$ The TOE contains physically separated parts which communicate over these cables.

1.3.2 Logical scope

The major security features provided by the TOE are:

- The TOE filters: the TOE ensures that the end user filtering policy, as depicted in the CAT table, is followed: no unauthorized information is passed to the Transmitter;
- The TOE filters under failure: the TOE tests itself upon start-up and, when a failure is detected, ensures that no unauthorized information is passed to the Transceiver. In addition, when the TOE undergoes a single failure during operation, it ensures that still no unauthorized information is passed to the Transmitter;
- The TOE is tamper-evident: if it has been physically tampered with, this will be detectable;
- The TOE clears residual information in its non-volatile memory upon power down.
- The SDW protects against writing to its non-volatile memory.
- The IMM MK5 protects against accidental writing to its volatile memory.



B-00111-100000

Issue: E

ISRAEL AEROSPACE INDUSTRIES LTD. SYSTEMS MISSILES & SPACE GROUP, MLM DIVISION

1.3.3 Organisational scope

The IMM MK5 protects against **accidental** writing to non-volatile memory only. Therefore it is vital to ensure that the organisations that handle any returned units are trusted to handle the confidential information contained in the IMM MK5.



ISRAEL AEROSPACE INDUSTRIES LTD. SYSTEMS MISSILES & SPACE GROUP, MLM DIVISION

2 Conformance Claims

This ST conforms to:

- Common Criteria for Information Technology Security Evaluation
 - Part 1: Introduction and general model, September 2012, Version 3.1 Revision 4 (CCMB-2012-09-001)
 - Part 2: Security functional components, September 2012, Version 3.1 Revision 4 (CCMB-2012-09-002)
 - Part 3: Security assurance components, September 2012, Version 3.1 Revision 4 (CCMB-2012-09-003)
- CC Part 2 as CC Part 2 conformant
- CC Part 3 as CC Part 3 conformant

This ST conforms to no Protection Profile.

This ST conforms to EAL 4+ with ASE_TSS.2, and to no other packages.



ISRAEL AEROSPACE INDUSTRIES LTD. SYSTEMS MISSILES & SPACE GROUP, MLM DIVISION

B-00111-100000 Issue: E

3 Security Problem Definition

This section starts out with a definition of all subjects, objects and operations relevant to the TOE. It then describes the different environments in which the TOE is intended to be used, and the relevant security aspects of each environment.

Subjects

Regular subjects

Pod	A metal container containing (among others) the Receiver, the Transmitter and the TOE.
IMM Mk5 (SW)	An IT entity capable of generating ² Data Objects and sending these to the Transmitter.
Transmitter ³	An IT entity capable of receiving Data Objects from the TOE and transmitting them on a RF datalink
O-Level Staff	Administrative personnel in the O-Level Environment (see section 3.3)
I-Level Staff	Administrative personnel in the I-Level Environment (see section 3.4)
D-Level Staff	Administrative personnel in the D-Level Environment (see section 3.5)

Threat agents

- TOE Failure A failure in the TOE. TOE Failures may be spontaneous or caused by other Threat Agents.
- Pod Failure A failure in the Pod. Pod Failures may be spontaneous or caused by other Threat Agents.
- Physical Attacker A person, who, given physical access to the TOE is able to logically or physically alter it, and has the tools and skills to do so effectively.
- Remote Attacker A person, with a transmitter and receiver⁴ capable of interacting with the pod, and the skills to use these.

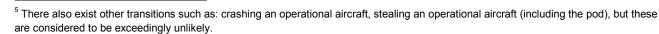
Notes:

- The motivation of Physical and Remote Attacker are to break the confidentiality of the Unauthorized Information (which is the only asset). Pod Failure and TOE Failure have no motivation, but threaten the same asset.
- The out-of-scope software is not considered a threat agent.
- Objects
 - Data Object A block of data suitable to be used on the AACMI RF data link network generated by the Software in IMM MK5 and sent to the Transmitter. Data Objects consist of Messages, which themselves contain Parameters. Data Objects are UDP packets only.

² Software in IMM MK5 may either generate Data Objects by itself, or pass them through from other parts in the Pod or in the aircraft that the Pod is attached to. As far as the TOE is concerned there is no difference.

³ Formally the Transmitter is not a subject: it passively receives Data Objects and transmits these. It is listed here for completeness and clarity.

⁴ These may be the same devices as a Receiver (capital R) and Transmitter (capital T) but need not be.



Unclassified

Commercial Sensitive

CMMI Level 5

Issue: E

The information in a Data Object has a security attribute called "Unauthorized/Authorized" which can take two values: Authorized or Unauthorized. These values are assigned to the information in a Data Object as follows:

Unauthorized Information	1) All Messages with UDP protocol not listed in the CAT table;		
	2) All Messages with UDP protocol listed in the CAT table for which it is		
	stated that "This message shall not be transmitted"		
	3) Any Parameter of a UDP Message listed in the CAT table for which it		
	is stated that "The parameter shall not be transmitted"		
Authorized Information	All other information		

Authorized Information All other information

SRAEL AEROSPACE INDUSTRIES LTD.

- Operations
 - Pass Through An operation where the TOE receives a Data Object from the Software in IMM MK5 and sends this Data Object to the Transmitter.

3.1 **Environments**

As far as security is concerned, the TOE exists in four distinct security environments:

- The Flight Environment: the TOE is connected to an Aircraft;
- The O-Level Environment: the TOE is stored at an Airbase;
- The I-Level Environment: the TOE is at an Intermediate Repair Facility;
- The D-Level Environment: the TOE is at the IAI/MLM.

The normal⁵ transitions between these environments are provided in Figure 3. The four environments are described in more detail in the following sections. Each environment contains its own threats, assumptions and organizational security policies (OSP).



B-00111-100000



Unclassified

B-00111-100000

Issue: E

Commercial Sensitive

ISRAEL AEROSPACE INDUSTRIES LTD. SYSTEMS MISSILES & SPACE GROUP, MLM DIVISION

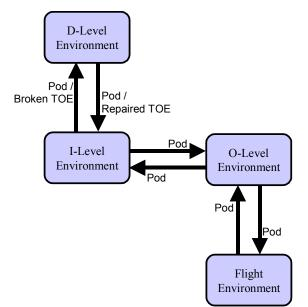


Figure 3 Possible transitions between environments

3.2 The Flight Environment

The Flight Environment is the environment in which the TOE is operational. In this environment the TOE is contained in a Pod, and the Pod is attached to the wing of an operational⁶ aircraft. The aircraft sends information to the IMM MK5, and based on this, and other data, the Software of IMM MK5 generates Data Objects and sends these to the TOE (SDW part). The TOE (SDW) will not Pass Through Data Objects containing Unauthorized Information to the Transmitter.

3.2.1 Assumptions on the Flight Environment

- A.F.LOCATION The TOE (SDW) assumes that it is contained in a Pod, and is connected between TOE (IMM MK5) and the Transmitter. The TOE assumes that the Pod is connected to an operational aircraft.
- A.F.ONLY_WAY The TOE (SDW) assumes that it is the only communication path between the TOE (IMM MK5) and the Transmitter, and that no other transmitters in the Pod transmit Data Objects.
- A.F.TRANSPORT_TO_OThe TOE assumes that adequate procedures exist to securely transfer the Pod to the O-Level Environment and that the TOE is transported to no other environment than the O-Level Environment.
- A.F.TRUSTED_SOFTWARE The author of the software running on the IMM MK5 is assumed to be nonmalicious, the software does not **intentionally** write data objects to the non-volatile memory of the IMM MK5.

3.2.2 OSPs in the Flight Environment

P.F.CORRECT_OUT The TOE must not Pass Through Data Objects containing Unauthorized Information to the Transmitter.

⁶ An operational aircraft is an aircraft being prepared for take-off, during flight and landing.



ISRAEL AEROSPACE INDUSTRIES LTD. SYSTEMS MISSILES & SPACE GROUP, MLM DIVISION

3.2.3 Threats in the Flight Environment

- T.F.PHYSICAL Physical Attacker may physically or logically modify the TOE, causing it to Pass Through Data Objects containing Unauthorized Information, either immediately, or at some point in the future.
- T.F.REMOTE Remote Attacker may logically modify the TOE, causing it to Pass Through Data Objects containing Unauthorized Information, either immediately, or at some point in the future.
- T.F.TOE_FAIL TOE Failure may cause the TOE to Pass Through Data Objects containing Unauthorized Information, either immediately, or at some point in the future.
- T.F.POD_FAIL Pod Failure may cause the TOE to Pass Through Data Objects containing Unauthorized Information, either immediately, or at some point in the future.

3.3 The O-Level Environment

The O-Level Environment is typically an Airbase. In this environment the TOE is contained in a Pod, and this Pod is stored on the Airbase.

3.3.1 Assumptions on the O-Level Environment

The TOE assumes that it is contained in a Pod.
The TOE assumes that in the O-Level environment, the Pod is never opened.
The TOE assumes that no Data Objects are offered to the TOE in the O-Level Environment.
The TOE assumes that the O-Level Staff has adequate clearance, is adequately trained to perform its duties, follows all supplied guidance and is reasonably trustworthy.
The TOE assumes that adequate procedures exist to securely transfer the Pod to the Flight Environment and the I-Level Environment and that the TOE is transported to no other environment than the Flight Environment or the I-Level Environment.
The TOE assumes that the Pod will be handled and protected consistent with other assets in the O-Level environment of similar value. This means that the TOE assumes that adequate measures exist to protect against unauthorized physical access to the TOE.

3.3.2 OSPs in the O-Level Environment

P.O.INSPECT The O-Level Staff will inspect (monitor) the Pod for failures, and if a failure is found the Pod is transferred to the I-Level Environment.

3.3.3 Threats in the O-Level Environment

- T.O.PHYSICAL Physical Attacker may physically or logically modify the TOE, causing it to pass through Data Objects containing Unauthorized Information, either immediately, or at some point in the future.
- T.O.RESIDUAL Physical Attacker may read Unauthorized Information that has been retained by the TOE when it was in the Flight Environment.



B-00111-100000

Issue: E

ISRAEL AEROSPACE INDUSTRIES LTD. SYSTEMS MISSILES & SPACE GROUP, MLM DIVISION

3.4 The I-Level Environment

The I-Level Environment is an Intermediate Repair Facility, which is may be on the same location as the O-Level environment (i.e. an Airbase).

When the TOE is broken, the I-level Environment can only replace the TOE in the Pod with a new identical TOE: the TOE is never repaired in this environment. The I-Level Environment receives broken-down Pods (containing the TOE) from the O-Level Environment. It then disassembles the Pod, diagnoses the Pod, repairs/replaces faulty non-TOE parts or replaces the TOE and sends the Pod back to the O-Level Environment. Any parts that were replaced are sent to the D-level Environment for further repair or disposal.

3.4.1 Assumptions on the I-Level Environment

A.I.NO_OFFERING The TOE assumes that no Data Objects are offered to the TOE in the I-Level Environment.

- A.I.PERSONNEL The TOE assumes that the I-Level Staff has adequate clearance, is adequately trained to perform its duties, follows all supplied guidance and is reasonably trustworthy and competent.
- A.I.TRANSPORT The TOE assumes that adequate procedures exist to securely transfer the Pod to the D-Level Environment and the O-Level Environment and that the TOE is transported to no other environment than the D-Level Environment or the O-Level Environment.
- A.I.TRUSTED_ENV The TOE assumes that the TOE and the Pod will be handled and protected consistent with other assets in the I-Level environment of similar value. This means the TOE assumes that adequate measures exist to protect against unauthorized physical access to the TOE.
- 3.4.2 OSPs in the I-Level Environment
- P.I.INSPECT All TOEs brought into the I-Level Environment from the D-Level Environment will be inspected by the I-Level Staff to determine whether physical tampering has occurred. If this has occurred, the TOE will be handled according to the appropriate procedures.
 P.I.NO_OPEN The TOE is normally never physically opened in the I-Level Environment. If TOEs are
- found to be malfunctioning, the I-Level Staff will send the TOE to the D-Level Environment.
- P.I.SEALED The TOE is received sealed from the D-Level environment.

3.4.3 Threats in the I-Level Environment

- T.I.PHYSICAL Physical Attacker may physically or logically modify the TOE, causing it to Pass Through Data Objects containing Unauthorized Information, either immediately, or at some point in the future.
- T.I.RESIDUAL Physical Attacker may read Unauthorized Information that has been retained by the TOE when it was in the Flight Environment.



B-00111-100000

Issue: E

ISRAEL AEROSPACE INDUSTRIES LTD. SYSTEMS MISSILES & SPACE GROUP, MLM DIVISION

3.5 The D-Level Environment

The D-Level Environment is the environment of the IAI/MLM. It produces Pods (containing the TOE) and sends these to the I-Level Environment. It also receives faulty parts (including TOEs) from the I-Level Environment. It sends back repaired or new parts (including TOEs) to the I-Level Environment.

3.5.1 Assumptions on the D-Level Environment None.

3.5.2 OSPs in the D-Level Environment

None.

3.5.3 Threats in the D-Level Environment

T.D.RESIDUAL Physical Attacker may read Unauthorized Information that has been retained by the TOE when it was in the Flight Environment.



ISRAEL AEROSPACE INDUSTRIES LTD. SYSTEMS MISSILES & SPACE GROUP, MLM DIVISION

4 Security Objectives

These security objectives describe how the threats described in the previous section will be addressed. It is divided into:

- The Security Objectives for the TOE, describing what the TOE will do to address the threats
- The Security Objectives for the Operational Environment, describing what other entities must do to address the threats

A rationale that the combination of all of these security objectives indeed addresses the threats may be found in section 7.1 of this Security Target.

4.1 Security objectives for the TOE

4.1.1 Functional Security Objectives

O.SF.CLEAR_WHEN_DONE

The TOE shall delete all Unauthorized Information from itself before leaving the Flight Environment.

O.SF.DATA_FILTER

The TOE shall not Pass Through Data Objects containing Unauthorized Information to the Transmitter.

O.SF.FAILSAFE

The TOE shall test itself at start-up. If it fails this test, the TOE shall not Pass Through any Data Objects to the Transmitter. In addition to this, a single failure during operation of the TOE shall not cause the TOE to Pass Through Data Objects containing Unauthorized Information to the Transmitter

O.SF.NO_REPROGRAM

The TOE cannot be altered through any interaction through its interface with the Transmitter.

O.SF.TAMPER_EVIDENT

The TOE shall be encased in tamper-evident covers.

4.2 Security objectives for the Operational Environment

To clarify this section, we have divided these objectives into three groups⁷, to distinguish between the different environments:

- 1. Security Objectives for the Flight Environment;
- 2. Security Objectives for the O-Level Environment;
- 3. Security Objectives for the I-Level Environment.

4.2.1 Security Objectives for the Flight Environment

OE.F.ONLY_WAY

The TOE is the only communication path between the TOE (IMM MK5) and the Transmitter. No other transmitters in the Pod transmit Data Objects.

OE.F.TOE_LOCATION

⁷ There are no security objectives for the Operational Environment for the D-Level Environment.



ISRAEL AEROSPACE INDUSTRIES LTD. SYSTEMS MISSILES & SPACE GROUP, MLM DIVISION

B-00111-100000 Issue: E

The TOE is contained in a Pod. In this Pod the TOE (SDW) is connected between TOE (IMM MK5) and the Transmitter. The Pod is connected to an operational aircraft.

OE.F.TRANSPORT_TO_O

The O-Level Staff is responsible for the transport of the Pod (containing the TOE) to the O-Level environment. The O-Level Staff shall have procedures that maintain the security when the TOE is transported from the Flight Environment to the O-Level Environment. These procedures shall include the removal of any components from the Pod that may include Unauthorized Information.

OE.F.TRUSTED_SOFTWARE

The developer of the software running on the IMM MK5 is non-malicious. The developer (through his software) does not **intentionally** write to the non-volatile memory of the IMM MK5.

OE.F.LOGICAL_PROTECTION

The POD provides logical protection against logical modification of the software running on the TOE.

4.2.2 Security Objectives for the O-Level Environment

OE.O.INSPECT

The O-Level Staff shall have procedures to inspect (monitor) the Pod for failures, and if a failure is found to transfer the Pod to the I-Level Environment.

OE.O.NO_OFFERING

The O-Level Staff shall have procedures that provide assurance that no Data Objects are offered to the TOE in the O-Level Environment.

OE.O.PERSONNEL

The O-Level Staff has adequate clearance, is adequately trained to perform its duties, follows all supplied guidance and is reasonably trustworthy and competent.

OE.O.TOE_LOCATION

The TOE is contained in a Pod. In this Pod the TOE (SDW) is connected between TOE (IMM MK5) and the Transmitter.

OE.O.TOE_TRANSPORT

The O-Level Staff shall have procedures that provide assurance that the security of the Pod (containing the TOE) is maintained when the TOE is being distributed to the Flight Environment and the I-Level Environment.

OE.O.TRUSTED_ENV

The O-Level Staff shall have procedures that provide assurance that the Pod is handled and protected consistent with other assets in the O-Level environment of similar value, including restriction of unauthorized physical access to the TOE.

4.2.3 Security Objectives for the I-Level Environment

OE.I.INSPECT_FROM_D

All TOEs brought into the I-Level Environment shall be inspected when received from the D-Level Environment. The inspection shall include a functional check and a check to determine whether physical



ISRAEL AEROSPACE INDUSTRIES LTD.

SYSTEMS MISSILES & SPACE GROUP, MLM DIVISION

B-00111-100000 Issue: E

tampering has occurred. If tampering is determined the TOE shall be handled according to the appropriate procedures.

OE.I.NO_OFFERING

The I-Level Staff shall have procedures that provide assurance that no Data Objects are offered to the TOE in the I-Level Environment.

OE.I.NO_OPEN

The I-Level Staff shall have procedures to prevent the TOE be opened physically. If a TOE is found to be malfunctioning, the I-Level Staff sends the TOE to the D-Level Environment.

OE.I.PERSONNEL

The I-Level Staff has adequate clearance, is adequately trained to perform its duties, follows all supplied guidance and is reasonably trustworthy.

OE.I.TOE_TRANSPORT

The I-Level Staff shall have procedures that provide assurance that the security of the TOE is maintained when the TOE is being distributed to the O-Level Environment or the D-Level Environment.

OE.I.TRUSTED_ENV

The I-Level Staff shall have procedures that provide assurance that the Pod is handled and protected consistent with other assets in the I-Level environment of similar value, including restriction of unauthorized physical access to the TOE.



ISRAEL AEROSPACE INDUSTRIES LTD. SYSTEMS MISSILES & SPACE GROUP, MLM DIVISION

B-00111-100000 Issue: E

5 Security Requirements

5.1 Extended components definition

There are no extended components defined.

5.2 Definitions

The following notational conventions are used in the requirements. Operations are indicated in **bold**, except refinements, which are indicated in **bold** *italic*. In general refinements were applied to clarify requirements and/or make them more readable. Iterations were indicated by adding three letters to the component name.

5.3 Security Functional Requirements

For clarity, the SFRs are divided into three sections:

- 1. *Security Filter*: Describing the main functionality of the TOE: the filtering of Unauthorized Information from Data Objects;
- 2. Residual information: How the TOE deletes Unauthorized Information from itself after operation;
- 3. TOE integrity: How the TOE protects itself against failures and attempts to change the TOE.

5.3.1 Security Filter

FDP_IFC.1 Subset information flow control

FDP_IFC.1.1 The TSF shall enforce the **Filter Policy** on [**Software (IMM MK5) (subject)**], [**information in Data Objects**], [**Pass Through (operation)**].

FDP_IFF.1 Simple security attributes

FDP_IFF.1.1 The TSF shall enforce the **Filter Policy** based on the following types of subject and information security attributes: **Unauthorized/Authorized**.

FDP_IFF.1.2 The TSF shall permit an information flow between a controlled subject and controlled information via a controlled operation if the following rules hold:

- Pass Through is allowed if a Data Object contains no Unauthorized Information flow
- Pass Through is allowed if a Data Object contains Unauthorized Information but this Unauthorized Information is removed.

FDP_IFF.1.3 -⁸ FDP_IFF.1.4 -FDP_IFF.1.5 -

⁸ FDP_IFF.1.3 to FDP_IFF.1.5 were refined away as they were all completed with empty lists.



ISRAEL AEROSPACE INDUSTRIES LTD. SYSTEMS MISSILES & SPACE GROUP, MLM DIVISION

5.3.2 Residual information

FDP_RIP.1 Subset residual information protection

FDP_RIP.1.1 The TSF shall ensure that any previous information content of a resource *in the TOE* is made unavailable upon the **deallocation of the resource** *when leaving the Flight Environment*⁹ from Data **Objects and data derived from Data Objects**.

5.3.3 TOE integrity

FPT_FLS.1 Failure with preservation of secure state

FPT_FLS.1.1 The TSF shall preserve a secure state when the following types of failures occur: **single failures**.

FPT_PHP.1 Passive detection of physical attack

FPT_PHP.1.1 The TSF shall provide unambiguous detection of physical tampering that might compromise the TSF.

FPT_PHP.1.2 The TSF shall provide the capability to determine whether physical tampering with the TSF's devices or TSF's elements has occurred.

FMT_MSA.1 Management of security attributes

FMT_MSA.1.1 The TSF shall enforce the **Filter Policy** to restrict the ability to **perform any operation on** the security attributes **Authorized/Unauthorized** to **nobody**.

FMT_MSA.3 Static attribute initialization

FMT_MSA.3.1 The TSF shall enforce the **Filter Policy** to provide **restrictive** default values for security attributes that are used to enforce the **Filter Policy**¹⁰.

FMT_MSA.3.2 The TSF shall allow **nobody** to specify alternative initial values to override the default values when an object or information is created.

FPT_TST.1 TSF testing

FPT_TST.1.1 The TSF shall run a suite of self-tests **during each start-up of the TSF** to demonstrate the correct operation of **the** SDW.

FPT_TST.1.2 The TSF shall provide authorized users with the capability to verify the integrity of **SDW data**.

FPT_TST.1.3 The TSF shall provide authorized users with the capability to verify the integrity of **stored SDW executable code**.

5.4 Security Assurance Requirements

The assurance requirements are EAL4+ with ASE_TSS.2 and have been summarized in Table 1:

⁹ Added a refinement to show exactly when the deallocation **must** happen (it may happen more often), and rewritten to make it more readable.

¹⁰ Requirement was reworded to make it easier to read.



Unclassified

Commercial Sensitive

B-00111-100000

Issue: E

ISRAEL AEROSPACE INDUSTRIES LTD.
SYSTEMS MISSILES & SPACE GROUP, MLM DIVISION

Table 1 Assurance requirements overview				
Assurance Class	Assurance Components			
	Identifier	Name		
	ADV_ARC.1	Security architecture description		
	ADV_FSP.4	Complete functional specification		
ADV: Development	ADV_TDS.3	Basic modular design		
	ADV_IMP.1	Implementation representation of the TSF		
	AGD_OPE.1	Operational user guidance		
AGD: Guidance documents	AGD_PRE.1	Preparative procedures		
	ALC_CMC.4	Production support, acceptance procedures and automation		
	ALC_CMS.4	Problem tracking CM coverage		
	ALC_DEL.1	Delivery procedures		
ALC: Life-cycle support	ALC_DVS.1	Identification of security measures		
	ALC_TAT.1	Well-defined development tools		
	ALC_LCD.1	Developer defined life-cycle model		
	ASE_CCL.1	Conformance claims		
	ASE_ECD.1	Extended components definition		
	ASE_INT.1	ST introduction		
ASE: Security Target evaluation	ASE_OBJ.2	Security objectives		
	ASE_REQ.2	Derived security requirements		
	ASE_SPD.1	Security problem definition		
	ASE_TSS.2	TOE summary specification with architectural design summary		
	ATE_COV.2	Analysis of coverage		
ATE: Tooto	ATE_FUN.1	Functional testing		
ATE: Tests	ATE_IND.2	Independent testing - sample		
	ATE_DPT.1	Testing: basic design		
AVA: Vulnerability assessment	AVA_VAN.3	Focused vulnerability analysis		

5.5 Security Assurance Requirements Rationale

The Security Assurance Requirements for this Security Target are EAL4+ with ASE_TSS.2. The TOE is part of a mission support system for air combat training that will not have an immediate impact on operational readiness or mission effectiveness as a system. The protected information is important to deployed and contingent forces and can affect mission effectiveness if it were compromised. This means that there must be a moderate to high level of assurance in the correct operation of the TOE. Paragraph 112 of CC Part 3 translates this to EAL 4.



ISRAEL AEROSPACE INDUSTRIES LTD. SYSTEMS MISSILES & SPACE GROUP, MLM DIVISION B-00111-100000 *Issue: E*

6 TOE Summary Specification

This section describes the security functions of the TOE and the assurance measures taken to ensure correct implementation, and maps them to the security requirements.

6.1 TOE Security Functions

This section presents the IT security functions (SFs) and a mapping of security functions to security functional requirements. The TOE performs the following security functions:

- Security Filtering and Verification
- Built-In Test (BIT)
- Fail-Safe
- Residual Information Protection
- Tamper-evidence

6.1.1 Security Filtering and Verification

6.1.1.1 Message Filtering

The SDW filters all UDP messages received from the IMM MK5 for transmission to the RF DL Transmitter. The Firmware Trusted Guard (FTG) of the SDW performs the filtering function on the messages received from the IMM MK5, prior to passing the message to the Hardware Trusted Guard (HTG) of the SDW for verification.

The filtering function uses certain message attributes to determine whether the message should be passed through, masked, or discarded.

The TOE performs the following filtering logic:

- Authorized messages are passed through unmodified;
- Unauthorized messages are overwritten;
- Partially authorized messages have unauthorized parameters masked out.

There are two types of messages generated by the IMM MK5: Inoffensive Messages and Offensive Messages. Only Offensive messages may be classified. All others are explicitly authorized. With Offensive messages, certain message attributes determine the message classification according to a customized embedded security list, the CAT table, adapted to the security requirements of the Customer.

6.1.1.2 Filter Verification

The SDW HTG includes its own CAT table in parallel to the one used by the firmware. The hardware inspects all messages to be transmitted, and determines that there are no classified segments or unmasked classified parameters.

Detection of classified segments or unmasked classified parameters causes the hardware to enter fail-safe mode and to abort all further Pass-Through operations.



B-00111-100000

Issue: E

ISRAEL AEROSPACE INDUSTRIES LTD. SYSTEMS MISSILES & SPACE GROUP, MLM DIVISION

6.1.1.3 SFR Mapping

The following SFRs are satisfied by the Security Filtering and Verification SFs:

• FDP_IFC.1 and FDP_IFF.1 – the Filter Policy is enforced on all objects that are generated by the Software on the IMM MK5 for the Transmitter or received by the Receiver for the IMM MK5 (the latter information flow is explicitly authorized).

The SFV SF enforces the removal of all data that is not authorized data by performing message filtering in the SDW FTG and filter verification in the SDW HTG.

6.1.2 Built-In Test (BIT)

6.1.2.1 Self-Test

Both FTG and HTG of the SDW (TOE) perform self-tests during system start-up to verify code integrity.

The firmware and hardware filters do not allow any Data Objects through before the BIT was successfully completed (output buffer of each filter is physically blocked until end of start-up BIT).

6.1.2.2 SFR Mapping

The following SFRs are satisfied by the BIT SFs:

• FPT_TST.1 – the TOE tests itself on startup to verify the integrity of executable code and TSF data by activating security-critical functionality and processing paths and verifying expected results. Critical functionality, including memory integrity and internal security environment communications channels are tested before the SDW will initiate normal operations.

6.1.3 Fail-Safe

6.1.3.1 Fail-Safe

If a self-test error condition is identified, the TOE reverts to a blocked mode (fail safe), in which it will not forward any messages for transmission. In this mode, messages passed to the SDW from the Software in IMM MK5 are discarded with no feedback to the sender.

Security filtering is performed by the SDW firmware before a message is passed on to the SDW hardware for transmission. If a classified message or a non-masked classified byte is detected by the SDW hardware, Pass-Through will be disabled and Security Error flag will be set in a BIT register. The SDW hardware will also enter fail-safe mode if it receives a message with communication error from the IMM MK5.

6.1.3.2 Recovery to a Secure State

After a fail-safe event, data transmission is re-enabled only in the following cases:

- •SDW power-off/power-on sequence.
- •The software on IMM MK5 resets the SDW.

In both cases, buffers are flushed and the unauthorized Data Object that triggered fail-safe mode is not transmitted.



B-00111-100000 Issue: E

ISRAEL AEROSPACE INDUSTRIES LTD. SYSTEMS MISSILES & SPACE GROUP, MLM DIVISION

6.1.3.3 SFR Mapping

The following SFRs are satisfied by the fail-safe SFs:

 FPT_FLS.1 – for any single SDW internal failure, the TOE preserves a secure state by entering the S.FAIL state in which all data transmission from the IMM MK5 to the RF DL Transmitter is blocked by the still-operational internal subsystem. The implementation of the SDW functionality using redundant independent mechanisms ensures that a single failure will not impact SDW functionality. Power-down invokes the FDP_RIP.1 residual information protection, ensuring that no classified data remains in the TOE.

6.1.3.4 State Model

The SDW contains six (6) possible security-relevant states, identified in Table 2. This Table also depicts the association and applicability of each SFR to the different states of the TOE. Figure 4 and Table 3 below describe the possible state transitions.

		Table 2 Security States of the TOE			
#	Designation	Title: Description	Ref to SFR	Comments	
1	S.NO_PWR	TOE Unpowered: No electrical power is applied to the TOE; TOE is non- operational. TOE installed in the AACMI Pod.	FDP_RIP.1 FMT_MSA.3	No residual classified Data Objects are retained in the TOE when unpowered	
2	S.INITIAL	Initialization: Power-up BIT The TOE does not allow any RF network data link objects to be transmitted until the TOE has acknowledged full functionality. TOE installed in the AACMI Pod.	FMT_MSA.3 FPT_FLS.1 FPT_TST.1	During power-up, both at initial start-up or recovery from an interruption in TOE service due to power failure, the TOE performs an initialization process that includes self-test and data integrity tests. Initial values for security attributes will be loaded as part of the initialization process of the TOE	
3	S.OPERATE	Normal Operation of TSF: Continuous Security Filtering/Verification (SFV) of the Data Objects intended for transmission on the RF Data Link Network. TOE installed in the AACMI Pod.	FDP_IFC.1 FDP_IFF.1 FDP_RIP.1 FMT_MSA.1 FPT_FLS.1	The TOE performs security filtering and verification (SFV) on the Data Objects intended for transmission on the RF network data link.	
4	S.FAIL	TOE Failure: The TSF preserves a secure state upon TOE malfunction. TOE installed in the AACMI Pod.	FMT_MSA.1F PT_FLS.1	Transmission of Data Objects on the RF network data link is terminated in the event of SFV or other failure.	
5	S.NON- MISSION	Non-Mission State: Data storage cartridge is removed from the TOE Environment. TOE installed in the AACMI Pod.	FDP_RIP.1 FMT_MSA.3 FPT_PHP.1	The TOE and environment do not contain any residual Data Objects after data storage cartridge is removed.	
6	S.NON_INST	Non-Installed State: TOE is external to the TOE's operational environment due to	FDP_PHP.1		

Table 2 Security States of the TOE



B-00111-100000

Issue: E

ISRAEL AEROSPACE INDUSTRIES LTD.

SYSTEMS MISSILES & SPACE GROUP, MLM DIVISION

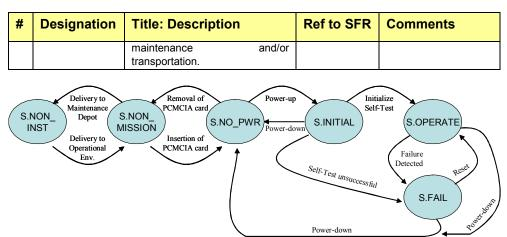


Figure 4 TOE State Transition Diagram

Pre-Transition	Post-	Condition	Preservation of secure
	Transition		state
S.NON_INST	S.NON_MISSION	Delivery from depot	No classified data
S.NON_MISSION	S.NON_INST	Delivery to depot	No classified data
S.NON_MISSION	S.NO_PWR	RSM/SIPP insertion	No classified data
S.NO_PWR	S.NON_MISSION	RSM/SIPP removal	No classified data
S.NO_PWR	S.INITIAL	Power-up	Transmission blocked
S.INITIAL	S.NO_PWR	Power-down	No classified data
S.INITIAL	S.FAIL	Self-Test failure	Transmission blocked
S.INITIAL	S.OPERATE	Self-Test successful	SDW Operational
S.OPERATE	S.FAIL	SFV failure	Transmission blocked
S.OPERATE	S.NO_PWR	Power-down	No residual information
S.FAIL	S.OPERATE	SDW reset	Unauthorized data discarded
S.FAIL	S.NO_PWR	Power-down	No residual information

Table 2 TOF State Transition T - 1-1

6.1.4 Residual Information Protection

6.1.4.1 Non-volatile Memory Protection

Flash memory is protected from modification by untrusted subjects (specifically, software running on the IMM MK5).

The TOE is engineered such that no residual information is retained after power-off. This is ensured by protecting all non-volatile memory that can be accessed by the TOE from modification by the TOE while it is in its operational environment.

Non-volatile memory in the IMM MK5 consists of flash memories.

The IMM MK5 flash memories are inaccessible for write by external subjects, and are maintained by modules that do not receive any classified information.

The RWD component in the IMM MK5 assures that IMM MK5 non-volatile memory can be write-enabled only through a dedicated Software Upgrade Connector (SUC) that is used for uploading software application upgrades. The SUC is a master-disable input.



ISRAEL AEROSPACE INDUSTRIES LTD. SYSTEMS MISSILES & SPACE GROUP, MLM DIVISION

The SDW non-volatile memory can be write-enabled only through a dedicated Software Update Jumper (SUJ) that is used for the first upload of security software and CATS for maintenance purpose only. The SUJ is a master-disable input, which disables writing to the non-volatile memories in the SDW.

6.1.4.2 SFR Mapping

The following SFRs are satisfied by the residual information protection SFs:

- **FDP_RIP.1** the TOE does not contain any non-volatile memory that is writable by untrusted subjects. Classified data is exclusively written into the RSM or SIPP data storage card, which is removed from EHUD immediately after the flight. TOE non-volatile type memory is write disable during the mission, therefore they obviously cannot retain any mission relevant information when the TOE is powered down.
- FMT_MSA.1 & FMT_MSA.3 the CAT tables are implemented in hardware and firmware, and the capability to change the CAT table outside development environment is disabled by hardware. This ensures that the requirement that nobody be able to modify the initial value of the attributes that are used for enforcement of the Filter Policy, or to perform any management operation on these attributes, is met.

6.1.5 Tamper-Evidence

6.1.5.1 Tamper-Evident Label

Tampering with the TOE is indicated by means of "Tamper-Evident Labels", which are installed on the TOE.

6.1.5.2 SFR Mapping

The following SFRs are satisfied by the tamper-evidence SFs:

- **FPT_PHP.1** The Tamper-Evident Labels provide detection of physical tampering with the TOE, its devices and elements.
- **FMT_MSA.3** the management of TSF data requires access to on-board jumpers, which can only be achieved in the maintenance depot after removal of the Tamper-Evident Labels.

6.2 TOE protects itself against interference and logical tampering

The Residual Information Protection SF, which disables writing to the non-volatile memories and FPGAs, is implemented in hardware. This SF ensures the protection of the TOE against tampering and interference by any untrusted subject.

6.3 TOE protects itself against bypass

The TOE SDW location between the IMM MK5 and the Transmitter ensures that Security Filtering and Verification is always activated on all Data Objects that are delivered by the IMM MK5, before they are allowed to be sent to the Transmitter, to be transmitted on the EHUD DL.



ISRAEL AEROSPACE INDUSTRIES LTD. SYSTEMS MISSILES & SPACE GROUP, MLM DIVISION

B-00111-100000 *Issue: E*

7 Rationales

7.1 Security Objectives Rationale

Assumption/OSP/Threat	Objective
A.F.ONLY_WAY (Flight Env)	This assumption is being met by OE.F.ONLY_WAY, which is
	a direct translation of this assumption.
A.F.TRANSPORT_TO_O (Flight	This assumption is being met by OE.F.TRANSPORT_TO_O,
Env)	which includes a direct translation of this assumption.
A.F.LOCATION (Flight Env)	This assumption is being met by OE.F.TOE_LOCATION,
	which is a direct translation.
A.F.TRUSTED_SOFTWARE	This assumption is being met by
	OE.F.TRUSTED_SOFTWARE, which is a direct translation.
P.F.CORRECT_OUT (Flight Env)	This OSP is met by O.SF.DATA_FILTER which is a direct
	translation.
T.F.REMOTE (Flight Env)	This threat is countered by O.SF.NO_REPROGRAM
	showing that the TOE cannot be logically altered through the
	Transmitter. Furthermore, this threat is countered by
	OE.F.LOGICAL_PROTECTION showing that the TOE
	cannot be logically altered through other interfaces.
T.F.PHYSICAL (Flight Env)	This threat is countered by OE.F.TOE_LOCATION. In the
	Flight environment the TOE is inside a Pod attached to an
	operational aircraft. It is not possible to physically attack the
	TOE in this configuration. In addition (mentioned here only
	for completeness), O.SF.TAMPER_EVIDENT provides extra
	protection through a tamper-evident seal, making later
	detection of physical tampering attempts certain.
T.F.TOE_FAIL (Flight Env)	This threat is countered by O.SF.FAILSAFE, which provides
	protection against failure at start-up or during operation.
	Multiple failures may cause Data Objects containing
	Unauthorized Information to be transmitted.
T.F.POD_FAIL (Flight Env)	This threat is countered by OE.F.ONLY_WAY, which says
	that no matter what, the TOE will be between the IMM MK5
	and the Transmitter. It will therefore always ensure that no
	Data Objects containing Unauthorized Information will reach
	the Transmitter. It may be the case that the Transmitter,
	through failure, will mangle Data Objects reaching it, thus
	making it appear that they contain Unauthorized Information,
	but this will only appear to be the case. Additionally,
	O.SF.NO_REPROGRAM ensures that TOE failures cannot
	reprogram the TOE, as the TOE cannot be logically altered.
P.O.INSPECT (O Env)	This policy is being met by OE.O.INSPECT, which is a direct translation.
A.O.CLOSED POD and	
A.O.CLOSED_POD and A.O.TRUSTED_ENV (O Env)	These assumptions are being met by OE.O.TRUSTED_ENV, defining the procedures how to handle equipment such as a
A.O. IRUSTED_ENV (U EIIV)	I demining the procedures now to handle equipment such as a



ISRAEL AEROSPACE INDUSTRIES LTD. SYSTEMS MISSILES & SPACE GROUP, MLM DIVISION

B-00111-100000

Issue: E

Assumption/OSP/Threat	Objective
	pod.
A.O.LOCATION (O Env)	This assumption is being met by OE.O.TOE_LOCATION,
	which is a direct translation.
A.O.NO_OFFERING (O Env)	This assumption is being met by OE.O.NO_OFFERING,
	which is a direct translation.
A.O.PERSONNEL (O Env)	This assumption is being met by OE.O.PERSONNEL, which
	is a direct translation.
A.O.TRANSPORT	This assumption is being met by OE.O.TOE_TRANSPORT,
	which is a direct translation.
T.O.PHYSICAL (O Env)	This threat is countered by O.SF.TAMPER_EVIDENT
	showing that the SDW is encased in a tamper-evident cover.
	In addition, the threat is countered by OE.O.TRUSTED_ENV
	and OE.O.TOE_TRANSPORT showing that the O-Level Staff
	have procedures that provide assurance that the Pod is
	handled and protected consistent with equipment of similar
	value and that unauthorized physical access to the TOE is
	restricted and that provide assurance that the security of the
	TOE is maintained when the TOE is being distributed to the
	Flight Environment and the I-Level Environment.
T.O.RESIDUAL (O Env)	This threat is countered by O.SF.CLEAR_WHEN_DONE by
	deleting all Data Objects and data derived from Data Objects
	upon leaving the Flight Environment.
P.I.INSPECT (I Level)	This policy is being met by OE.I.INSPECT_FROM_D, which
	is a direct translation.
P.I.NO_OPEN (I Level)	This policy is being met by OE.I.NO_OPEN, which is a direct
	translation.
P.I.SEALED (I Level)	This policy is countered by O.SF.TAMPER_EVIDENT
	showing that the TOE shall be encased in a tamper-evident
	cover.
A.I.PERSONNEL (I Level)	This assumption is being met by OE.I.PERSONNEL, which is
	a direct translation.
A.I.NO_OFFERING (I Level)	This assumption is being met by OE.I.NO_OFFERING, which
	is a direct translation.
A.I.TRANSPORT	This assumption is being met by OE.I.TOE_TRANSPORT, which is a direct translation.
A.I.TRUSTED ENV (I Level)	
	This assumption is being met by OE.I.TRUSTED_ENV, which is a direct translation.
T.I.PHYSICAL (I Level)	This threat is countered by O.SF.TAMPER EVIDENT
	showing that the TOE shall be encased in a tamper-evident
	cover.
T.I.RESIDUAL (I Level)	This threat is countered by O.SF.CLEAR_WHEN_DONE by
	deleting all Data Objects and data derived from Data Objects
	upon leaving the Flight Environment.
T.D.RESIDUAL (D Level)	This threat is countered by O.SF.CLEAR_WHEN_DONE, by
	deleting all Data Objects and data derived from Data Objects
	upon leaving the Flight Environment.



ISRAEL AEROSPACE INDUSTRIES LTD. SYSTEMS MISSILES & SPACE GROUP, MLM DIVISION

B-00111-100000

Issue: E

Assumption/OSP/Threat	Objective					
A.F.TRUSTED_SOFTWARE	This	assumption	is	being	met	by
	OE.F.TRUSTED_SOFTWARE, which is a direct translation.					

7.2 Security Functional Requirements Rationale

Security objectives	SFRs addressing the security objectives
O.SF.DATA_FILTER	This Security Objective is implemented by FDP_IFF.1
	(showing which operations are allowed), FDP_IFC.1
	(showing that the policy is enforced)
O.SF.CLEAR_WHEN_DONE	This Security Objective is directly implemented by
	FDP_RIP.1.
O.SF.FAILSAFE	This Security Objective is directly implemented by
	FPT_FLS.1 for failure during operation. Furthermore
	FPT_TST.1 performs additional checks during each start-up
	of the TSF to determine that the TSF operates correctly
O.SF.TAMPER_EVIDENT	This Security Objective is directly implemented by
	FPT_PHP.1.
O.SF.NO_REPROGRAM	This Security Objective is realized by FMT_MSA.1 and
	FMT_MSA.3 that nobody can change the values of the
	security attributes, either during creation of Data Objects or
	during operation of the TOE.



B-00111-100000

Issue: E

ISRAEL AEROSPACE INDUSTRIES LTD. SYSTEMS MISSILES & SPACE GROUP, MLM DIVISION

7.3 **Dependencies**

SFR	Dependencies
FDP_IFC.1	FDP_IFF.1 Simple security attributes (included)
FDP_IFF.1	FDP_IFC.1 Subset information flow control (included)
	FMT_MSA.3 Static attribute initialization (included)
FDP_RIP.1	No dependencies
FPT_FLS.1	No dependencies
FPT_PHP.1	No dependencies
FMT_MSA.1	[FDP_ACC.1 Subset access control or FDP_IFC.1 Subset information flow control]
	(FDP_IFC.1 included)
	FMT_SMF.1 Specification of management functions (not satisfied ¹¹)
	FMT_SMR.1 Security roles (not satisfied ¹²)
FMT_MSA.3	FMT_MSA.1 Management of security attributes
	FMT_SMR.1 Security roles (not satisfied ¹³)
FPT_TST.1	No dependencies
SAR	Dependencies
EAL 4	All dependencies within an EAL are satisfied

¹¹ This dependency is not satisfied, because as specified in FMT_MSA.1, the security attributes cannot be managed by anybody at all, so no management functions need to be specified. ^{12 12} This dependency is not satisfied, because as specified in FMT_MSA.1, the security attributes cannot be managed by anybody at

all, so no security role needs to be specified. ¹³ This dependency is not satisfied, because as specified in FMT_MSA.3, the default security attributes cannot be managed by anybody

at all, so no security role needs to be specified.